How to Set up

PARENTAL CONTROLS



to limit age-inappropriate

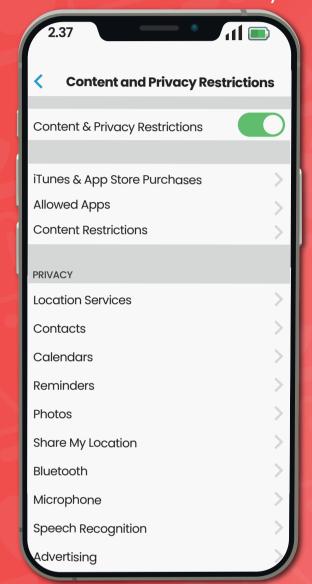


*i*Phone





The parental controls on iPhones allow you to block or restrict certain apps, features, content, downloads, or purchases. Setting limitations on content ratings, Siri and web searches enables you to filter out age-inappropriate content and vastly reduce the likelihood of your children being exposed to unsuitable material and information.



Set up content rating restrictions

Content filters keep your child from viewing unsuitable material. They block apps, films and TV shows with specific age ratings, and music and podcasts with explicit content.

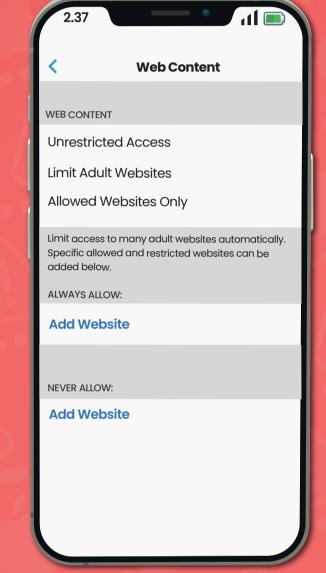


Choose the Settings for each feature you which to restrict

Tap Content Restrictions

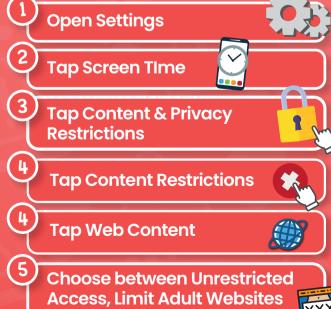






Set up web restrictions

Website content filters restrict age-inappropriate content on Safari. You can also blacklist certain websites or allow access only to approved sites.









You can screen out explicit language to avoid Siri displaying inappropriate results. You could also disable Siri entirely, so your child can't use it to search the web.







Choose to block either or both **Web Search Content and Explicit Language**











and Allowed Websites Only

wish to allow/block